REPUS[®] supply air panel

For wall, floor or ceiling mounting

- Short adjacent zone.
- Stable and rigid construction.
- Maintenace free.
- Suitable for ceiling mounting.
- Test nipple for measuring air flow rate.
- Adjustable adjacent zone



Function

PNC/PNR supply air panel is designed to handle large air volumes. The panels provide a displacement ventilation system giving improved air quality and lower temperatures in the occupied zone than with traditional systems. The panel has a rigid construction with a profiled front.

The internal REPUS®-nozzles provide a constant air distribution over the entire face area without risk of draught. As no filter or foam media is used in manufacture the panel is maintenance free with no risk of clogging.

The panel is equipped with a test point for measuring air flow rates.

The panel is equiped with an adjustable adjacent zone.

Design

The panels are manufactured from galvanised sheet steel.

Front thickness 1 mm, with snap function (no visible screws).

Standard finish is white (RAL9010).

Suitable for wall or floor mounting.

Accessories

Duct cover plate

Base

Applications

Industrial premises, printing works, kitchens, laboratories etc. requiring high air flows.

Specials

Stainless steel.

Other RAL colours.

Alternative sizes.

Reinforced front

Alternative duct positions.

The REPUS® design system has been used to build special units for many years and hundreds of successful installations have been carried out. We have developed the method to quickly and accurately calculate all necessary data for specials.

Please contact us for more information.

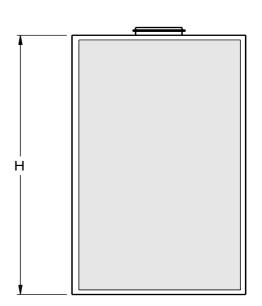
Technical data

Pressure drops, sound data and adjacent zone are given in the diagrams. Sound levels are shown at 10 m² Sabine.

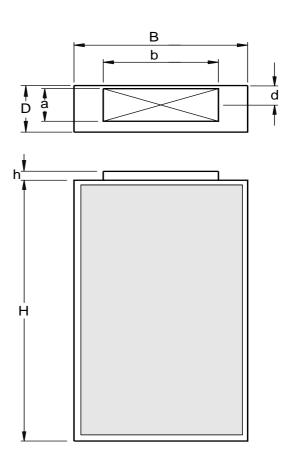
B ød D/2

Dimensions and weights

Size	ød	Н	В	D	kg
PNC 1206	250	1200	600	350	22
PNC 2006	315	2000	600	350	28
PNC 2012	315	2000	1200	350	61
PNC 2012	400	2000	1200	450	69



Size	а	b	Н	В	D	h	d	kg
PNR 2012	200	600	2000	1200	220	100	110	55
PNR 2012	250	800	2000	1200	350	200	150	66



REPUS[®] supply air panel

Product code

Type of connection

C = Circular connection

R = Rectangular connection

Size

1206, 2006, 2012

Spigot size in mm

250, 315, 400, 200x600, 250x800

Accessories

PACB.aa

Base height 100 mm

06 = PAC1206, 2006
12 = PAC, PAR 2012

PACC.aa.bbbb

Duct cover

06 = PAC1206, 2006
12 = PAC, PAR 2012

Length in mm

Fittings for wall mounting

Fittings for ceiling mounting

Frame for false ceilings.

On stainless steel units, facilities for washing internally.

Descriptive text

REPUS® supply air panel.

Type.....

The panel must be equipped with REPUS® nozzles for

internal air distribution.

Material: Galvanised sheet steel Paint: White (RAL 9010)

Accessories:

Commissioning

A test nipple is fitted to the Displacement Panel for measuring the internal pressure.

Connect a suitable measuring device to the test nipple with a flexible hose and then adjust the inlet damper to provide a pressure as indicated on the attached diagram.

Please note that this is not the total pressure shown on the main leaflet.

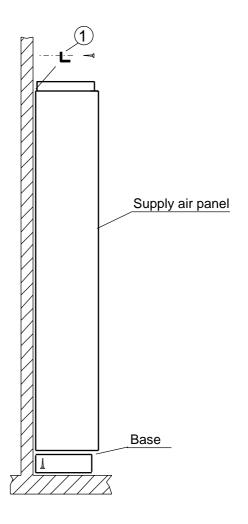
Maintenance

The panel is designed for ease of maintenance. The front is dismantable if cleaning is necessary. To clean the panel use a damp cloth and a mild detergent.

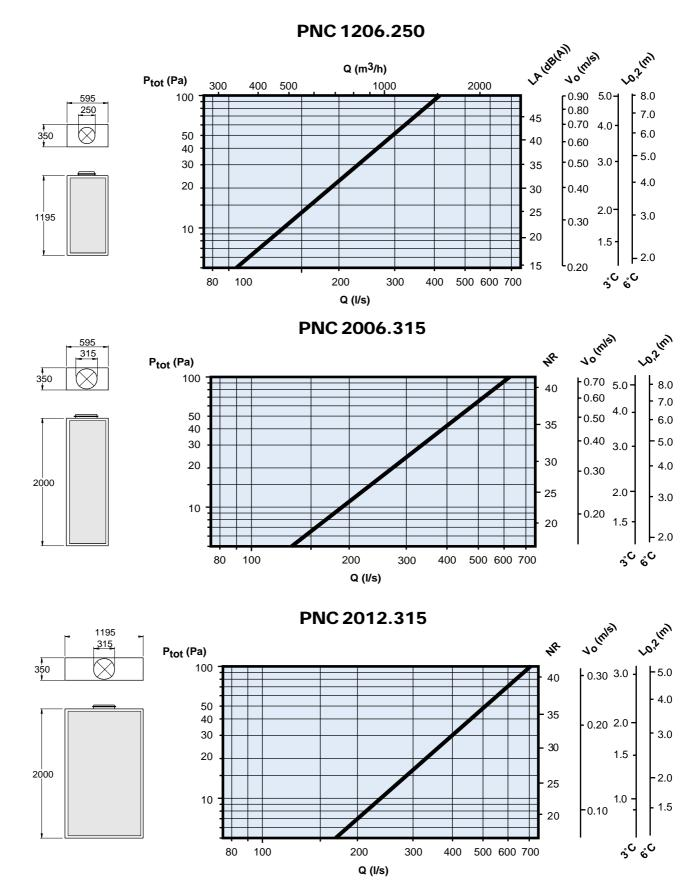
Installation

The panels are suitable for mounting on walls or floors.

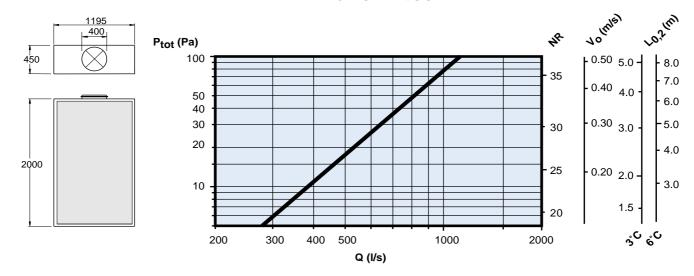
For wall mounting use fitting set type 1. These are fixed between the top of the terminal and the wall.



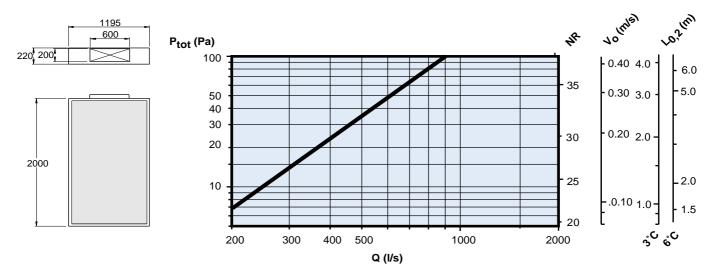
REPUS[®] supply air panel



PNC 2012.400



PNR 2012.200x600



PNR 2012.250x800

